Mathematical Proofs


Outline for Today


- How to Write a Proof
 - Synthesizing definitions, intuitions, and conventions.
- **Proofs on Numbers**
 - Working with odd and even numbers.
- Universal and Existential Statements
 - Two important classes of statements.
- Variable Ownership
 - Who owns what?

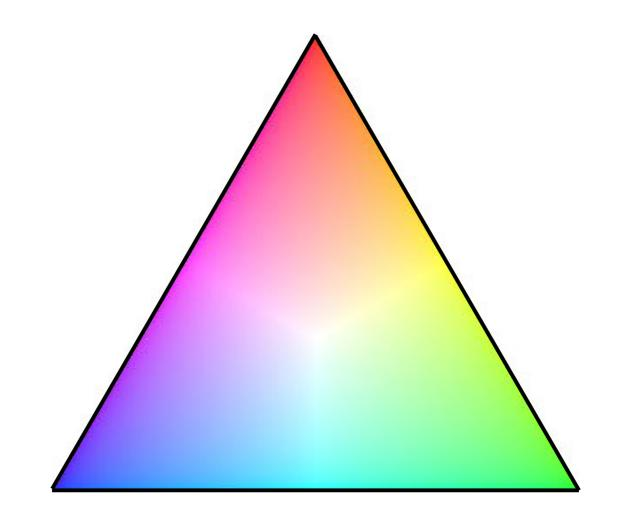
What is a Proof?

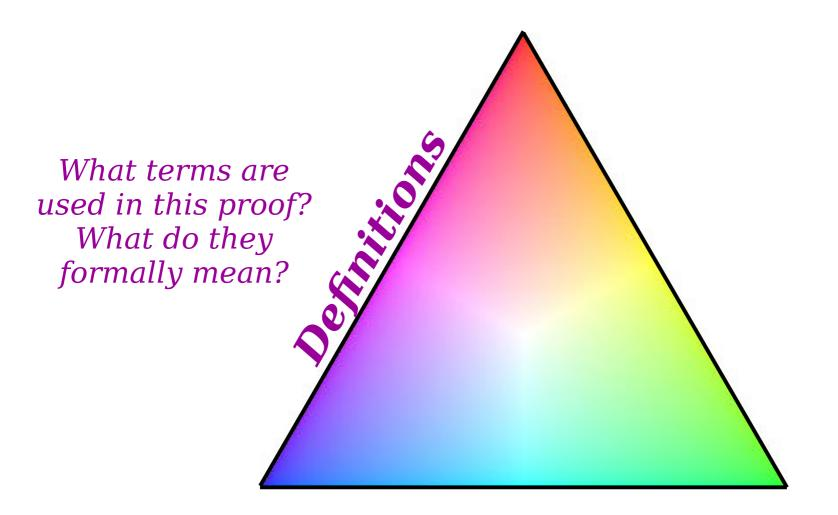
Proof as Dialog

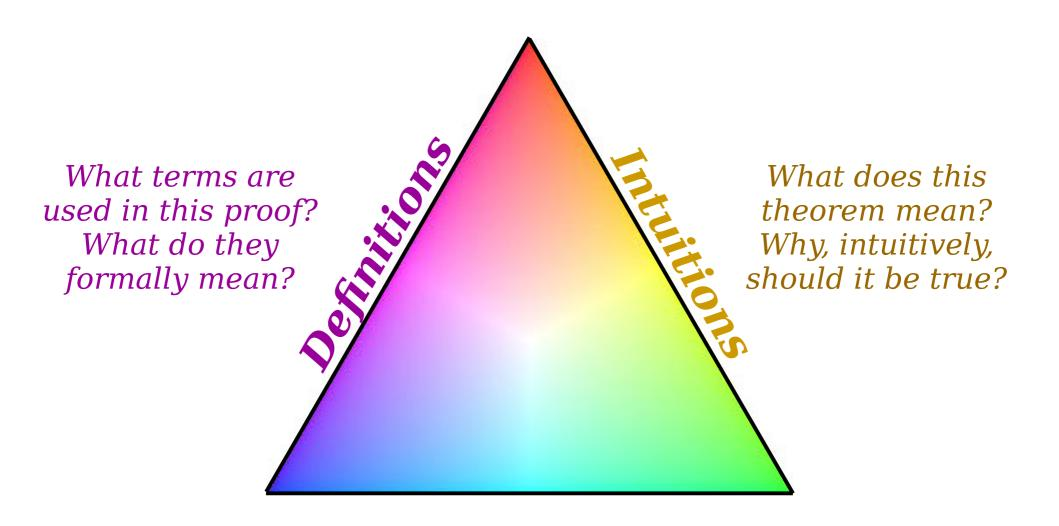
- A mathematical proof is a dialog between two parties: a *proof writer* and a *proof reader*.
 - The *proof writer* knows a mathematical fact.
 - The *proof reader* is honest but skeptical.
- The proof writer's job is to take the reader on a journey from ignorance to understanding.

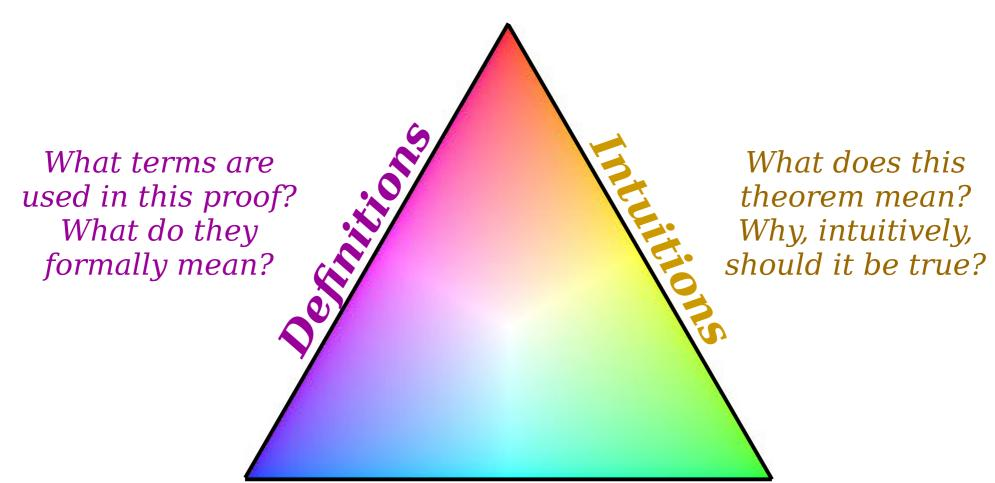








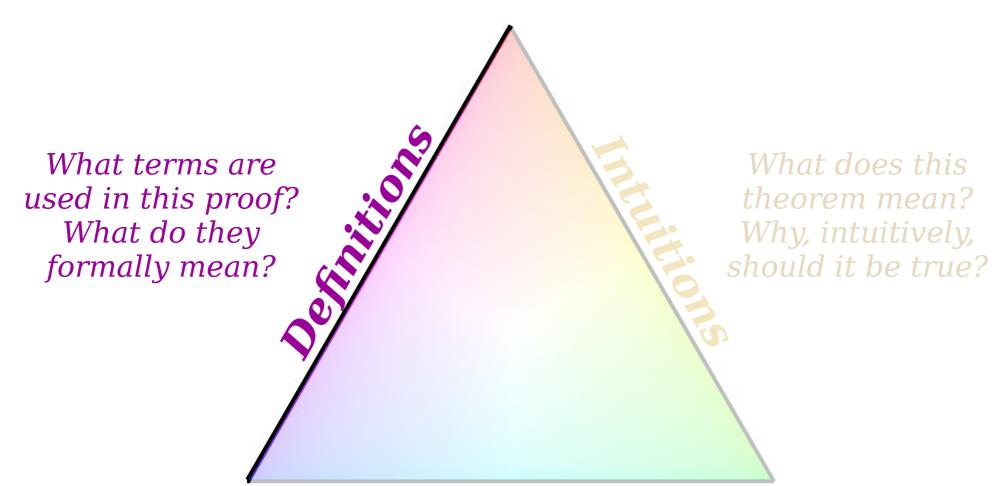




Conventions

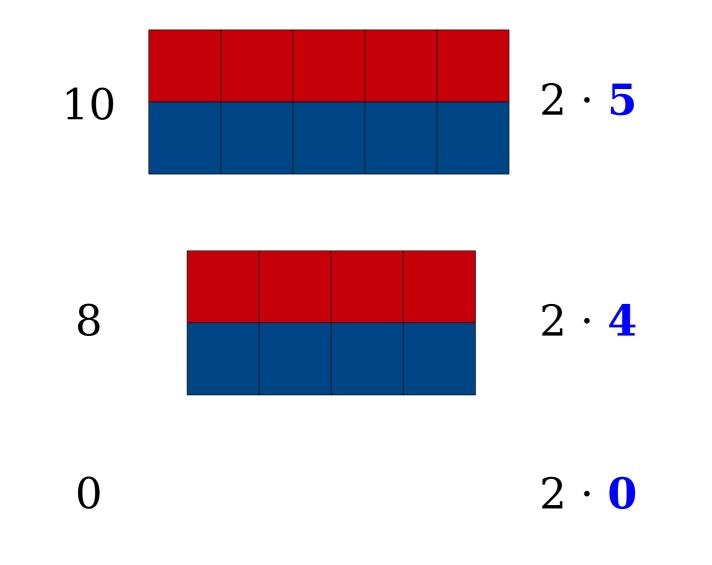
What is the standard format for writing a proof? What are the techniques for doing so?

Writing our First Proof

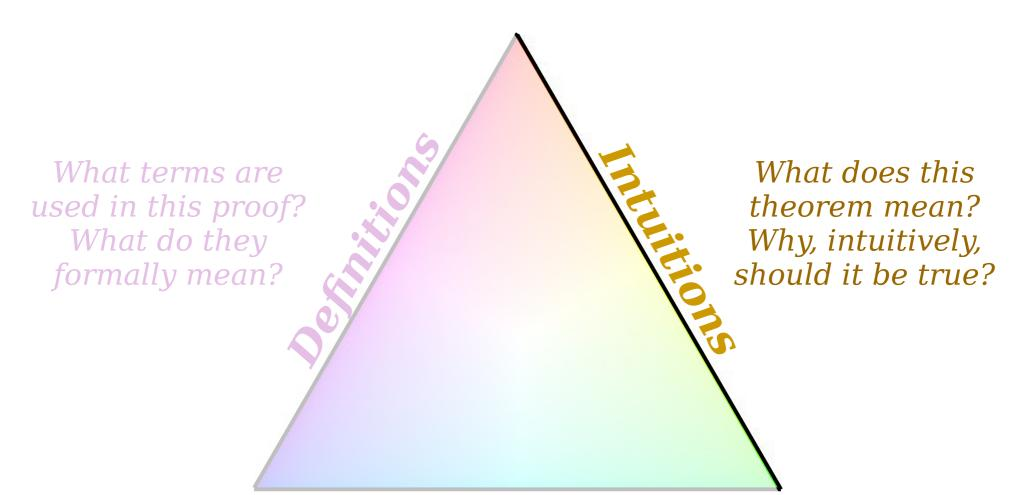


Conventions

What is the standard format for writing a proof? What are the techniques for doing so?



An integer *n* is called *even* if there is an integer *k* where n = 2k.

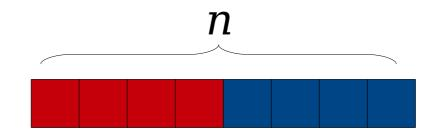


Conventions

What is the standard format for writing a proof? What are the techniques for doing so?

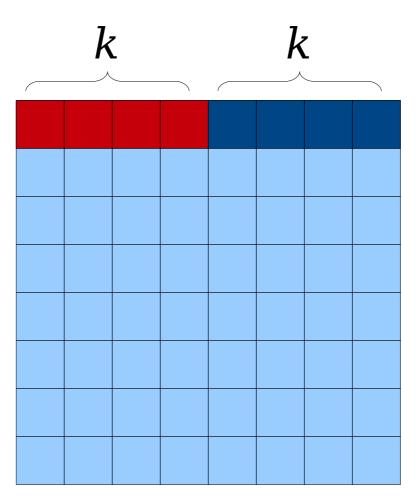
Let's Try Some Examples!

Let's Draw Some Pictures!



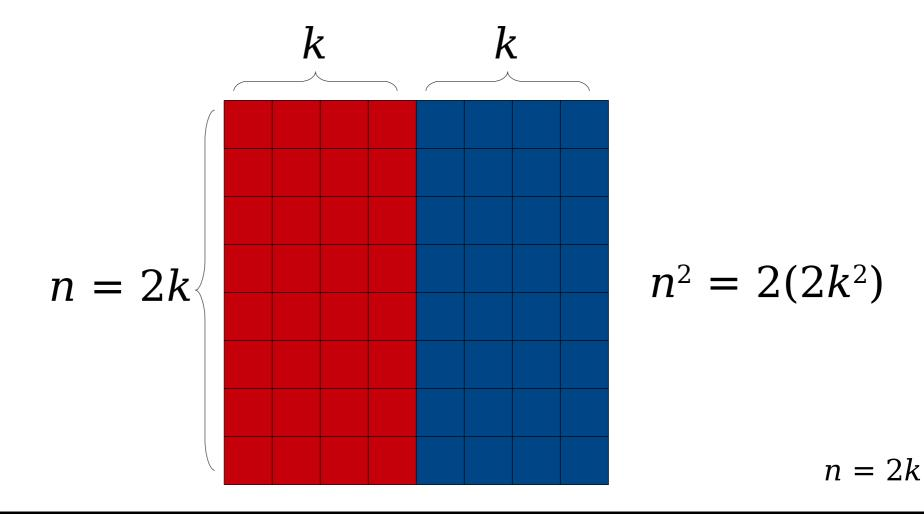
n = 2k

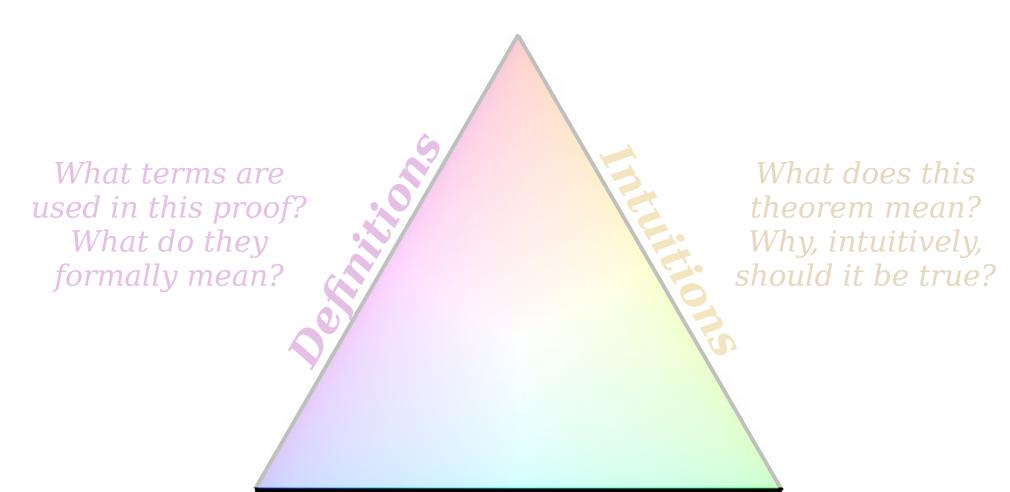
Let's Draw Some Pictures!



n = 2k

Let's Draw Some Pictures!





Conventions

What is the standard format for writing a proof? What are the techniques for doing so?

Theorem: If n is an even integer, then n^2 is even. **Proof:** Assume n is an even integer.

Theorem: If *n* is an even integer, then n^2 is even.

Proof: Assume *n* is an even integer. We want to show that n^2 is even.

Theorem: If *n* is an even integer, then n^2 is even.

Proof: Assume *n* is an even integer. We want to show that n^2 is even.

Since *n* is even, there is some integer *k* such that n = 2k.

Theorem: If *n* is an even integer, then n^2 is even.

Proof: Assume *n* is an even integer. We want to show that n^2 is even.

Since *n* is even, there is some integer *k* such that n = 2k. This means that

$$n^2 = (2k)^2$$

Theorem: If *n* is an even integer, then n^2 is even.

Proof: Assume *n* is an even integer. We want to show that n^2 is even.

Since *n* is even, there is some integer *k* such that n = 2k. This means that

$$n^2 = (2k)^2$$

= $4k^2$

Theorem: If *n* is an even integer, then n^2 is even.

Proof: Assume *n* is an even integer. We want to show that n^2 is even.

Since *n* is even, there is some integer *k* such that n = 2k. This means that

$$n^2 = (2k)^2$$

= $4k^2$
= $2(2k^2)$.

Theorem: If *n* is an even integer, then n^2 is even.

Proof: Assume *n* is an even integer. We want to show that n^2 is even.

Since *n* is even, there is some integer *k* such that n = 2k. This means that

$$n^2 = (2k)^2$$

= $4k^2$
= $2(2k^2).$

From this, we see that there is an integer m (namely, $2k^2$) where $n^2 = 2m$.

Theorem: If *n* is an even integer, then n^2 is even.

Proof: Assume *n* is an even integer. We want to show that n^2 is even.

Since *n* is even, there is some integer *k* such that n = 2k. This means that

$$n^2 = (2k)^2$$

= $4k^2$
= $2(2k^2)$.

From this, we see that there is an integer m (namely, $2k^2$) where $n^2 = 2m$. Therefore, n^2 is even, which is what we wanted to show.

Theorem: If *n* is an even integer, then n^2 is even.

Proof: Assume *n* is an even integer. We want to show that n^2 is even.

Since *n* is even, there is some integer *k* such that n = 2k. This means that

$$n^2 = (2k)^2$$

= $4k^2$
= $2(2k^2).$

From this, we see that there is an integer m (namely, $2k^2$) where $n^2 = 2m$. Therefore, n^2 is even, which is what we wanted to show.

Theorem: If *n* is an even integer, then n^2 is even.

Proof: Assume *n* is an even integer. We want to show that n^2 is even.

Since *n* is even, there is some integer *k* such that n = 2k. This means that

$$n^2 = (2k)^2$$

= $4k^2$
= $2(2k^2)$

From this, we see that there is an integer m (namely, $2k^2$) where $n^2 = 2m$. Therefore, n^2 is even, which is what we wanted to show.

Theorem: If *n* is an even integer, then n^2 is even.

Proof: Assume *n* is an even integer. We want to show that n^2 is even.

Since *n* is even, there is some integer *k* such that n = 2k. This means that

To prove a statement of the form

From this, we see (namely, $2k^2$) which is even, which is

"If P is true, then Q is true,"

start by asking the reader to assume that **P** is true.

Theorem: If *n* is an even integer, then n^2 is even.

Proof: Assume n is an even integer. We want to show that n^2 is even.

Since *n* is even, there is some integer *k* such that n = 2k. This means that

To prove a statement of the form

"If P is true, then Q is true,"

From this, (namely, 2*k* is even, wh we assume *P* is true, then need to show that *Q* is true. Here, we're telling the reader where we're headed.

Theorem: If *n* is an even integer, then n^2 is even.

Proof: Assume *n* is an even integer. We want to show that n^2 is even.

Since *n* is even, there is some integer *k* such that n = 2k. This means that

This is the definition of an even integer. We need to use this definition to make this proof rigorous.

From this,

(namely, $2k^2$) where $n^2 = 2m$. Therefore, n^2 is even, which is what we wanted to show.

Theorem: If

Proof: Assun washow that a qua

Since *n* is

Notice how we use the value of k that we obtained above. Giving names to quantities, allows us to manipulate them. This is similar to variables in programs.

that n = 2k. This means that

 $n^2 = (2k)^2$ = $4k^2$ = $2(2k^2).$

From this, we see that there is an integer m (namely, $2k^2$) where $n^2 = 2m$. Therefore, n^2 is even, which is what we wanted to show.

Theorem: If n is an even integer, then n^2 is even.

Proof: Assume n is an even integer. We want to show that n^2 is even

that r

Our ultimate goal is to prove that n^2 is even. This means that we need to find Since some *m* where $n^2 = 2m$. Here, we're explicitly showing how we can do that.

From this, we see that there is an integer *m* (namely, $2k^2$) where $n^2 = 2m$. Therefore, n^2 is even, which is what we wanted to show.

Theorem: If *n* is an even integer, then n^2 is even.

Proof: Assume n is an even integer. We want to show that n^2 is even.

Since *n* is even, there is some integer *k* such that n = 2k. This means that

 $n^2 = (2k)^2$

 $= 4k^2$

 $= 2(2k^2)$

Hey, that's what we said we were going to do: We're done.

From this, we see that there is an integer m (namely, $2k^2$) where $n^2 = 2m$. Therefore, n^2 is even, which is what we wanted to show.

Theorem: If *n* is an even integer, then n^2 is even.

Proof: Assume *n* is an even integer. We want to show that n^2 is even.


Since *n* is even, there is some integer *k* such that n = 2k. This means that

$$n^2 = (2k)^2$$

= $4k^2$
= $2(2k^2)$.

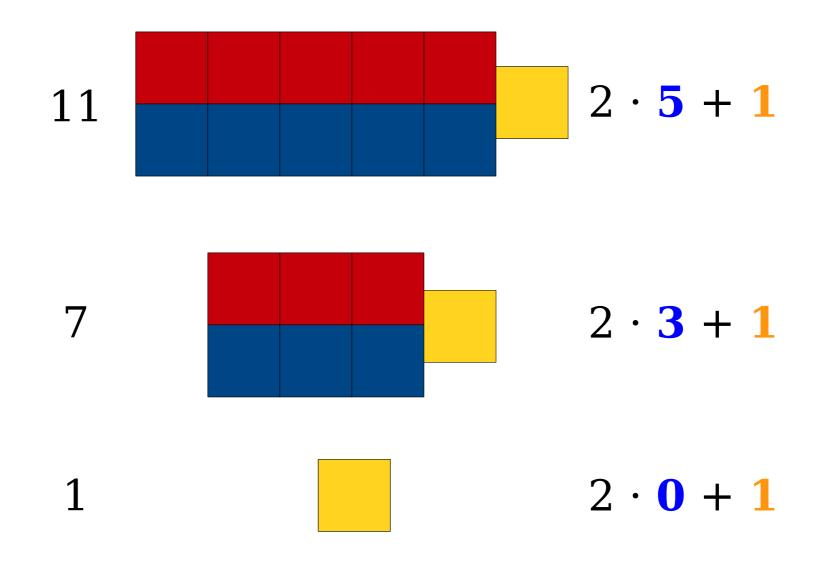
From this, we see that there is an integer m (namely, $2k^2$) where $n^2 = 2m$. Therefore, n^2 is even, which is what we wanted to show.

Our Next Proof




Conventions

What is the standard format for writing a proof? What are the techniques for doing so?



An integer *n* is called **odd** if there is an integer *k* where n = 2k+1. Going forward, we'll assume the following:

Every integer is either even or odd.
 No integer is both even and odd.

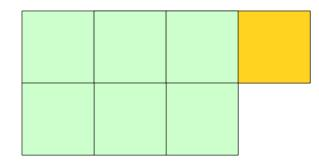


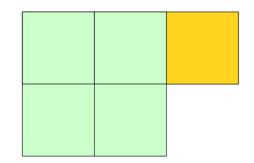
Conventions

What is the standard format for writing a proof? What are the techniques for doing so?

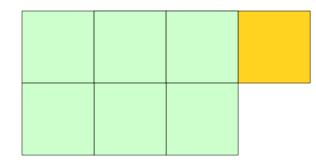
Let's Try Some Examples!

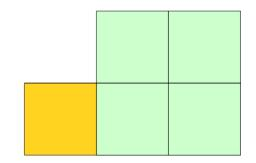
Let's Draw Some Pictures!





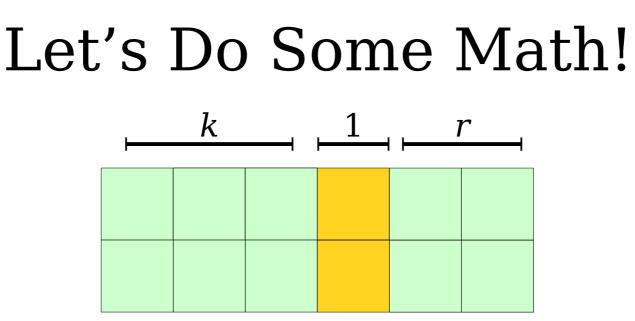
Let's Draw Some Pictures!





Let's Do Some Math!






2r+1



(2k+1) + (2r+1) = 2(k + r + 1)



Conventions

What is the standard format for writing a proof? What are the techniques for doing so?

Proof:

- **Theorem:** For any integers m and n, if m and n are odd, then m + n is even.
- **Proof:** Consider any arbitrary integers *m* and *n* where *m* and *n* are odd.

- **Theorem:** For any integers m and n, if m and n are odd, then m + n is even.
- **Proof:** Consider any arbitrary integers m and n where m and n are odd. We need to show that m + n is even.

- **Theorem:** For any integers m and n, if m and n are odd, then m + n is even.
- **Proof:** Consider any arbitrary integers m and n where m and n are odd. We need to show that m + n is even.

$$m = 2k + 1. \tag{1}$$

- **Theorem:** For any integers m and n, if m and n are odd, then m + n is even.
- **Proof:** Consider any arbitrary integers m and n where m and n are odd. We need to show that m + n is even.

$$m = 2k + 1. \tag{1}$$

Similarly, because *n* is odd there must be some integer *r* such that

$$n = 2r + 1. \tag{2}$$

- **Theorem:** For any integers m and n, if m and n are odd, then m + n is even.
- **Proof:** Consider any arbitrary integers m and n where m and n are odd. We need to show that m + n is even.

$$m = 2k + 1. \tag{1}$$

Similarly, because *n* is odd there must be some integer *r* such that

$$n = 2r + 1.$$
 (2)

$$m + n = 2k + 1 + 2r + 1$$

- **Theorem:** For any integers m and n, if m and n are odd, then m + n is even.
- **Proof:** Consider any arbitrary integers m and n where m and n are odd. We need to show that m + n is even.

$$m = 2k + 1. \tag{1}$$

Similarly, because *n* is odd there must be some integer *r* such that

$$n = 2r + 1.$$
 (2)

$$m + n = 2k + 1 + 2r + 1$$
$$= 2k + 2r + 2$$

- **Theorem:** For any integers m and n, if m and n are odd, then m + n is even.
- **Proof:** Consider any arbitrary integers m and n where m and n are odd. We need to show that m + n is even.

$$m = 2k + 1. \tag{1}$$

Similarly, because *n* is odd there must be some integer *r* such that

$$n = 2r + 1.$$
 (2)

$$m + n = 2k + 1 + 2r + 1$$

= 2k + 2r + 2
= 2(k + r + 1).

- **Theorem:** For any integers m and n, if m and n are odd, then m + n is even.
- **Proof:** Consider any arbitrary integers m and n where m and n are odd. We need to show that m + n is even.

$$m = 2k + 1. \tag{1}$$

Similarly, because *n* is odd there must be some integer *r* such that

$$n = 2r + 1.$$
 (2)

$$m + n = 2k + 1 + 2r + 1$$

= 2k + 2r + 2
= 2(k + r + 1). (3)

- **Theorem:** For any integers m and n, if m and n are odd, then m + n is even.
- **Proof:** Consider any arbitrary integers m and n where m and n are odd. We need to show that m + n is even.

$$m = 2k + 1. \tag{1}$$

Similarly, because *n* is odd there must be some integer *r* such that

$$n = 2r + 1.$$
 (2)

By adding equations (1) and (2) we learn that

$$m + n = 2k + 1 + 2r + 1$$

= 2k + 2r + 2
= 2(k + r + 1). (3)

Equation (3) tells us that there is an integer *s* (namely, k + r + 1) such that m + n = 2s.

- **Theorem:** For any integers m and n, if m and n are odd, then m + n is even.
- **Proof:** Consider any arbitrary integers m and n where m and n are odd. We need to show that m + n is even.

$$m = 2k + 1. \tag{1}$$

Similarly, because *n* is odd there must be some integer *r* such that

$$n = 2r + 1.$$
 (2)

By adding equations (1) and (2) we learn that

$$m + n = 2k + 1 + 2r + 1$$

= 2k + 2r + 2
= 2(k + r + 1). (3)

Equation (3) tells us that there is an integer *s* (namely, k + r + 1) such that m + n = 2s. Therefore, we see that m + n is even, as required.

- **Theorem:** For any integers m and n, if m and n are odd, then m + n is even.
- **Proof:** Consider any arbitrary integers m and n where m and n are odd. We need to show that m + n is even.

$$m = 2k + 1. \tag{1}$$

Similarly, because *n* is odd there must be some integer *r* such that

$$n = 2r + 1.$$
 (2)

By adding equations (1) and (2) we learn that

$$m + n = 2k + 1 + 2r + 1$$

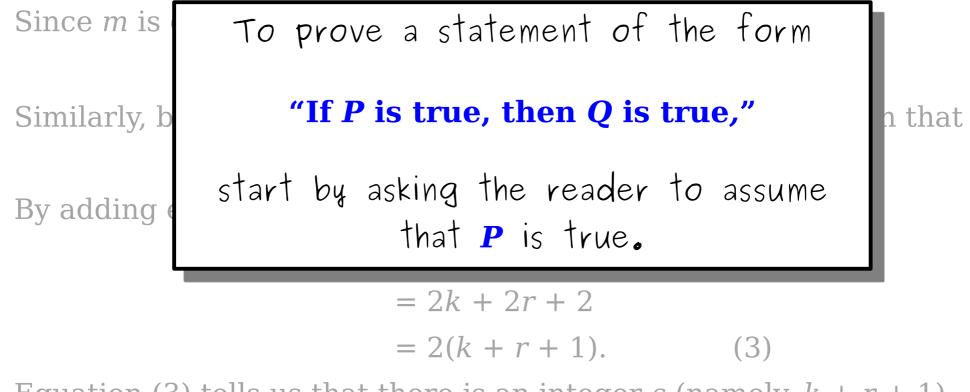
= 2k + 2r + 2
= 2(k + r + 1). (3)

Equation (3) tells us that there is an integer *s* (namely, k + r + 1) such that m + n = 2s. Therefore, we see that m + n is even, as required.

Proof: Consider any arbitrary integers m and n where m and n are odd. We need to show that m + n is even.

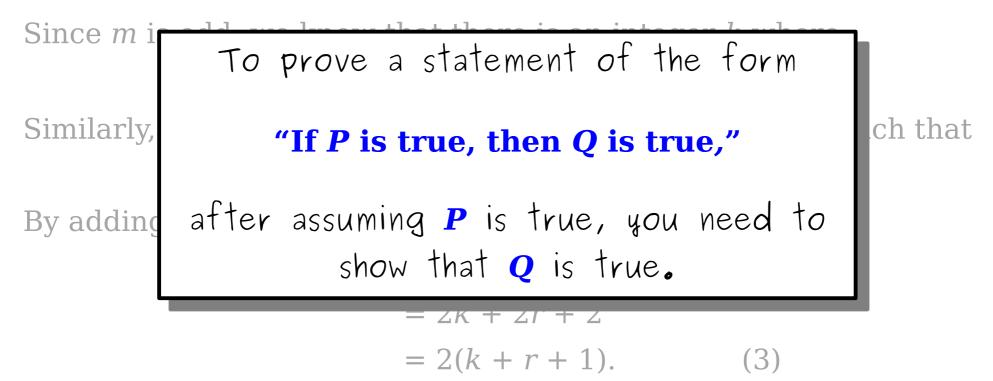
Since <i>m</i> is odd,	We ask the reader to make an arbitrary
	choice. Rather than specifying what $m{m}$ and
Similarly, becau	$m{n}$ are, we're signaling to the reader that
	they could, in principle, supply any choices
By adding equat	of <i>m</i> and <i>n</i> that they'd like.
	By letting the reader pick m and n
	arbitrarily, anything we prove about m and
	n will generalize to all possible choices for
Equation (3) tell	those values.
such that $m + n^{-1}$ required.	

Proof: Consider any arbitrary integers m and n where m and n are odd. We need to show that m + n is even.

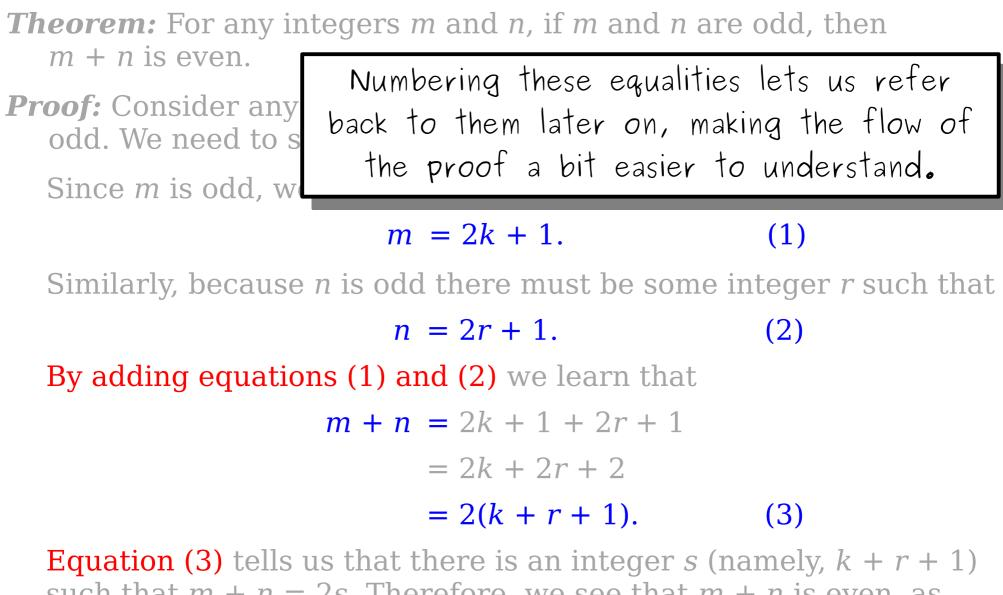


Equation (3) tells us that there is an integer *s* (namely, k + r + 1) such that m + n = 2s. Therefore, we see that m + n is even, as required.

Proof: Consider any arbitrary integers m and n where m and n are odd. We need to show that m + n is even.



Equation (3) tells us that there is an integer *s* (namely, k + r + 1) such that m + n = 2s. Therefore, we see that m + n is even, as required.



such that m + n = 2s. Therefore, we see that m + n is even, as required.

Theorem: For any integers m and n, if m and n are odd, then m + n is even.

Proof: Consider any arbitrary integers m and n where m and n are odd. We need to show that m + n is even.

Since *m* is odd, we know that there is an integer *k* where

m = 2k + 1. (1) Similarly, because *n* is odd there music some integer *r* such that (2)This is a complete sentence! Proofs are expected to be written in complete arn that sentences, so you'll often use 2r + 1punctuation at the end of formulas. We recommend using the "mugga mugga" ► 1). (3)test - if you read a proof and replace nteger s (namely, k + r + 1) all the mathematical notation with "mugga see that m + n is even, as mugga," what comes back should be a valid sentence.

- **Theorem:** For any integers m and n, if m and n are odd, then m + n is even.
- **Proof:** Consider any arbitrary integers m and n where m and n are odd. We need to show that m + n is even.

Since *m* is odd, we know that there is an integer *k* where

$$m = 2k + 1. \tag{1}$$

Similarly, because *n* is odd there must be some integer *r* such that

$$n = 2r + 1.$$
 (2)

By adding equations (1) and (2) we learn that

$$m + n = 2k + 1 + 2r + 1$$


= 2k + 2r + 2
= 2(k + r + 1). (3)

Equation (3) tells us that there is an integer *s* (namely, k + r + 1) such that m + n = 2s. Therefore, we see that m + n is even, as required.

Some Little Exercises

- Here's a list of other theorems that are true about odd and even numbers:
 - **Theorem:** The sum and difference of any two even numbers is even.
 - **Theorem:** The sum and difference of an odd number and an even number is odd.
 - **Theorem:** The product of any integer and an even number is even.
 - *Theorem:* The product of any two odd numbers is odd.
- Going forward, we'll just take these results for granted. Feel free to use them in the problem sets.
- If you'd like to practice the techniques from today, try your hand at proving these results!

Universal and Existential Statements



Conventions

What is the standard format for writing a proof? What are the techniques for doing so?

This result is true for every possible choice of odd integer *n*. It'll work for n = 1, n = 137, n = 103, etc.

We aren't saying this is true for every choice of r and s. Rather, we're saying that *somewhere out there* are choices of r and s where this works.

Universal vs. Existential Statements

• A *universally-quantified statement* is a statement of the form

For all x, [some-property] holds for x.

- We've seen how to prove these statements.
- An *existentially-quantified statement* is a statement of the form

There is some x where [some-property] holds for x.


• How do you prove an existentiallyquantified statement?

Proving an Existential Statement

 Over the course of the quarter, we will see several different ways to prove an existentially-quantified statement of the form

There is an x where [some-property] holds for x.

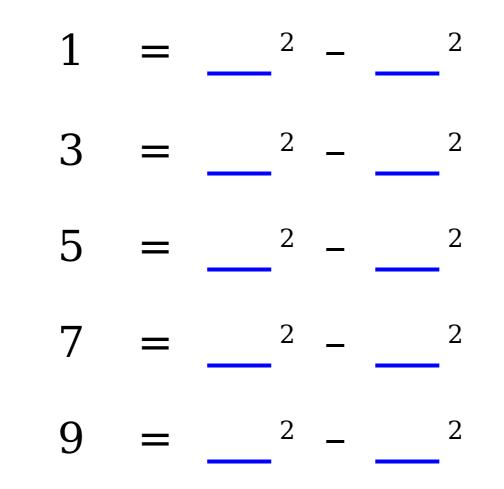
• **Simplest approach:** Search far and wide, find an *x* that has the right property, then show why your choice is correct.



Conventions

What is the standard format for writing a proof? What are the techniques for doing so?

Let's Try Some Examples!



Let's Try Some Examples! $1 = 1^2 - 0^2$ $3 = 2^2 - 1^2$ $5 = 3^2 - 2^2$ $7 = 4^2 - 3^2$ $9 = 5^2 - 4^2$

Let's Try Some Examples!

$$1 = 2 \cdot + 1 = 1^2 - 0^2$$

- $3 = 2 \cdot + 1 = 2^2 1^2$
- $5 = 2 \cdot + 1 = 3^2 2^2$
- $7 = 2 \cdot + 1 = 4^2 3^2$
- $9 = 2 \cdot + 1 = 5^2 4^2$

Let's Try Some Examples!

$$1 = 2 \cdot \mathbf{0} + 1 = \mathbf{1}^2 - \mathbf{0}^2$$

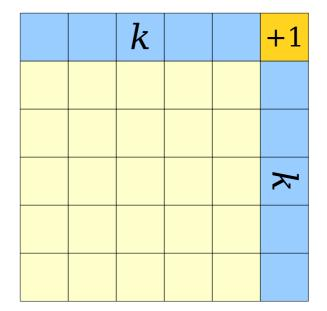
- $3 = 2 \cdot 1 + 1 = 2^2 1^2$
- $5 = 2 \cdot 2 + 1 = 3^2 2^2$
- $7 = 2 \cdot 3 + 1 = 4^2 3^2$
- $9 = 2 \cdot 4 + 1 = 5^2 4^2$

Let's Try Some Examples!								
1	= 2	2 · 0 + 1	=	1 ² –	0 ²			
3	= 2	2 · 1 + 1	=	2 ² –	1 ²			
5	= 2	2 · <mark>2</mark> + 1	=	3 ² –	2 ²			
Educated Guess: $2k + 1 = (k+1)^2 - k^2.$		3 + 1	=	4 ² –	3 ²			
		4 + 1	=	5 ² –	4 ²			


Let's Draw Some Pictures!

	k		+1
	k		

Let's Draw Some Pictures!



$$(k+1)^2 - k^2 = 2k+1$$



Conventions

What is the standard format for writing a proof? What are the techniques for doing so?

Proof:

Proof: Let *n* be an arbitrary odd integer.

Proof: Let *n* be an arbitrary odd integer. We will show that there exist integers *r* and *s* where $r^2 - s^2 = n$.

- **Theorem:** For any odd integer *n*, there exist integers *r* and *s* where $r^2 s^2 = n$.
- **Proof:** Let *n* be an arbitrary odd integer. We will show that there exist integers *r* and *s* where $r^2 s^2 = n$.
 - Since *n* is odd, we know there is an integer *k* where n = 2k + 1.

- **Theorem:** For any odd integer *n*, there exist integers *r* and *s* where $r^2 s^2 = n$.
- **Proof:** Let *n* be an arbitrary odd integer. We will show that there exist integers *r* and *s* where $r^2 s^2 = n$.
 - Since *n* is odd, we know there is an integer *k* where n = 2k + 1. Now, let r = k+1 and s = k.

- **Theorem:** For any odd integer *n*, there exist integers *r* and *s* where $r^2 s^2 = n$.
- **Proof:** Let *n* be an arbitrary odd integer. We will show that there exist integers *r* and *s* where $r^2 s^2 = n$.
 - Since *n* is odd, we know there is an integer *k* where n = 2k + 1. Now, let r = k+1 and s = k. Then we see that

$$r^2 - s^2 = (k+1)^2 - k^2$$

- **Theorem:** For any odd integer *n*, there exist integers *r* and *s* where $r^2 s^2 = n$.
- **Proof:** Let *n* be an arbitrary odd integer. We will show that there exist integers *r* and *s* where $r^2 s^2 = n$.
 - Since *n* is odd, we know there is an integer *k* where n = 2k + 1. Now, let r = k+1 and s = k. Then we see that

$$r^{2} - s^{2} = (k+1)^{2} - k^{2}$$

= $k^{2} + 2k + 1 - k^{2}$

- **Theorem:** For any odd integer *n*, there exist integers *r* and *s* where $r^2 s^2 = n$.
- **Proof:** Let *n* be an arbitrary odd integer. We will show that there exist integers *r* and *s* where $r^2 s^2 = n$.
 - Since *n* is odd, we know there is an integer *k* where n = 2k + 1. Now, let r = k+1 and s = k. Then we see that

$$r^{2} - s^{2} = (k+1)^{2} - k^{2}$$
$$= k^{2} + 2k + 1 - k^{2}$$
$$= 2k + 1$$

- **Theorem:** For any odd integer *n*, there exist integers *r* and *s* where $r^2 s^2 = n$.
- **Proof:** Let *n* be an arbitrary odd integer. We will show that there exist integers *r* and *s* where $r^2 s^2 = n$.
 - Since *n* is odd, we know there is an integer *k* where n = 2k + 1. Now, let r = k+1 and s = k. Then we see that

$$r^{2} - s^{2} = (k+1)^{2} - k^{2}$$
$$= k^{2} + 2k + 1 - k^{2}$$
$$= 2k + 1$$

= *n*.

- **Theorem:** For any odd integer *n*, there exist integers *r* and *s* where $r^2 s^2 = n$.
- **Proof:** Let *n* be an arbitrary odd integer. We will show that there exist integers *r* and *s* where $r^2 s^2 = n$.
 - Since *n* is odd, we know there is an integer *k* where n = 2k + 1. Now, let r = k+1 and s = k. Then we see that

$$r^{2} - s^{2} = (k+1)^{2} - k^{2}$$

= $k^{2} + 2k + 1 - k^{2}$
= $2k + 1$
= n .

This means that $r^2 - s^2 = n$, which is what we needed to show.

- **Theorem:** For any odd integer *n*, there exist integers *r* and *s* where $r^2 s^2 = n$.
- **Proof:** Let *n* be an arbitrary odd integer. We will show that there exist integers *r* and *s* where $r^2 s^2 = n$.
 - Since *n* is odd, we know there is an integer *k* where n = 2k + 1. Now, let r = k+1 and s = k. Then we see that

$$r^{2} - s^{2} = (k+1)^{2} - k^{2}$$

= $k^{2} + 2k + 1 - k^{2}$
= $2k + 1$
= n .

This means that $r^2 - s^2 = n$, which is what we needed to show.

Proof: Let *n* be an arbitrary odd integer. We will show that there exist integers *r* and *s* where $r^2 - s^2 = n$.

We ask the reader to make an arbitrary n = 2kchoice. Rather than specifying what n is, we're signaling to the reader that they could, in principle, supply any choice n that they'd like.

here

e see

= 2k + 1

= n.

Since a

that

This means that $r^2 - s^2 = n$, which is what we needed to show.

Proof: Let *n* be an arbitrary odd integer. We will show that there exist integers *r* and *s* where $r^2 - s^2 = n$.

Since *n* is odd, we know the
$$n = 2k + 1$$
. Now, let $r = k$
that
$$r^{2} - s^{2} = (k + 1) - k^{2}$$
$$= 2k + 1 - k^{2}$$

= n.

This means that $r^2 - s^2 = n$, which is what we needed to show.

Proof: Let *n* be an arbitrary odd integer. We will show that there exist integers *r* and *s* where $r^2 - s^2 = n$.

to show.

Since *n* is odd, we know there is an integer *k* where n = 2k + 1. Now, let r = k+1 and s = k. Then we see that

$$r^2 - s^2 = (k+1)^2$$

 $= k^2 + 2$
 $= 2k + 1$
 $= n$.
This means that $r^2 - s^2 = n$, w
to show.

- **Theorem:** For any odd integer *n*, there exist integers *r* and *s* where $r^2 s^2 = n$.
- **Proof:** Let *n* be an arbitrary odd integer. We will show that there exist integers *r* and *s* where $r^2 s^2 = n$.
 - Since *n* is odd, we know there is an integer *k* where n = 2k + 1. Now, let r = k+1 and s = k. Then we see that

$$r^{2} - s^{2} = (k+1)^{2} - k^{2}$$

= $k^{2} + 2k + 1 - k^{2}$
= $2k + 1$
= n .

This means that $r^2 - s^2 = n$, which is what we needed to show.

Check the appendix to this slide deck for more about who gets to choose values.

Time-Out for Announcements!

Working in Pairs

- Starting with Problem Set One, you are allowed to work either individually or in pairs.
 - Each pair should make a single joint submission.
- We have advice about how to work effectively in pairs up on the course website – check the "Guide to Partners."
- Want to work in a pair, but don't know who to work with? Fill out <u>this Google form</u> and we'll connect you with a partner on Friday.

Problem Set 0

- Problem Set 0 is due this Friday at 3:00PM.
 - (It needs to be completed individually.)
- Need help getting Qt Creator installed? There's a Qt Creator help session running this Thursday, 6PM – 8PM, in Durand 353.

CS103 ACE

- Reminder: There's an optional companion course, CS103 ACE, that runs in parallel with CS103.
- CS103 ACE meets Mondays and Fridays from 12:30PM – 1:30PM and provides additional practice with the course material in a small group setting.
- The first course meeting is this Friday, and that meeting is open to everyone.
- Interested? Apply online using *this link*.
- The CS103 ACE materials are available to everyone. You can pull them up <u>here</u>.


Outdoor Activities

- You're less than fifty miles from grassy mountains, redwood forests, Pacific coastline, beautiful wetlands, and more.
- Want to explore the area to see what it has to offer? Check out our (unofficial) Outdoor Activities Guide.

https://cs103.stanford.edu/outdoor_activities

- A sampler of what to check out:
 - Drive to the observatory in the mountains near San Jose and take in the views.
 - Visit a beach with an enormous colony of elephant seals.
 - Walk in redwood forests and pick your own bay leaves.
 - Grab cheap, high-quality food from unassuming strip malls.

Back to CS103!




Conventions

What is the standard format for writing a proof? What are the techniques for doing so?

Floors and Ceilings

- The notation [x] represents the *ceiling* of x, the smallest integer greater than or equal to x.
 - What is [1]? What's [1.2]? What's [-1.2]?
 - **Intuition:** Start at x on the number line, then move to the right until you hit a tick mark.
- The notation [x] represents is the *floor* of x, the largest integer less than or equal to x.
 - What is [1]? What's [1.2]? What's [-1.2]?
 - **Intuition:** Start at x on the number line, then move to the left until you hit a tick mark.



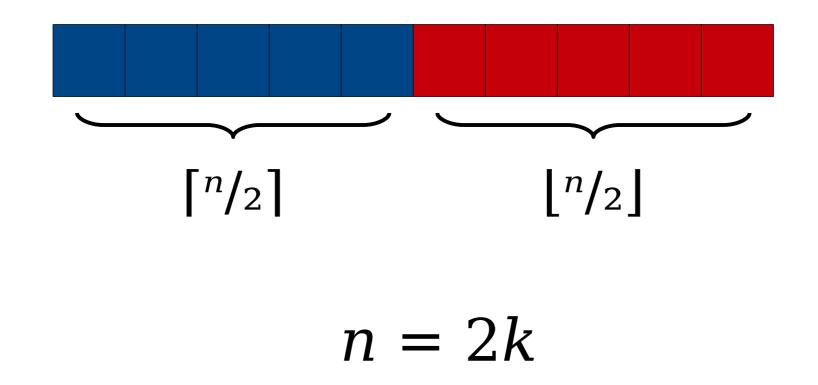
Conventions

What is the standard format for writing a proof? What are the techniques for doing so?

Let's Try Some Examples!

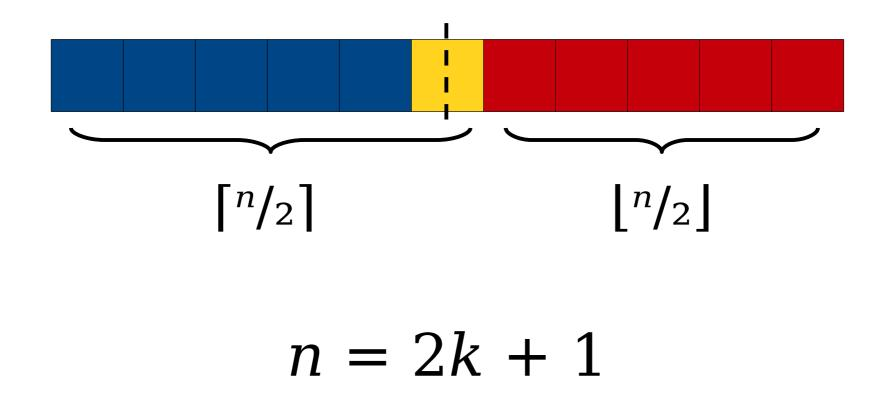
Theorem: If *n* is an integer, then $\lceil n/2 \rceil + \lfloor n/2 \rfloor = n$.

Let's Draw Some Pictures!




Theorem: If *n* is an integer, then $\lceil n/2 \rceil + \lfloor n/2 \rfloor = n$.

Let's Draw Some Pictures!



Theorem: If *n* is an integer, then $\lceil n/2 \rceil + \lfloor n/2 \rfloor = n$.



Conventions

What is the standard format for writing a proof? What are the techniques for doing so?

Proof: Let *n* be an integer.

Proof: Let *n* be an integer. We will show that $\lfloor n/2 \rfloor + \lfloor n/2 \rfloor = n$.

Proof: Let *n* be an integer. We will show that $\lfloor n/2 \rfloor + \lfloor n/2 \rfloor = n$. To do so, we consider two cases:

Proof: Let *n* be an integer. We will show that $\lfloor n/2 \rfloor + \lfloor n/2 \rfloor = n$. To do so, we consider two cases:

Case 1: n is even.

Proof: Let *n* be an integer. We will show that $\lfloor n/2 \rfloor + \lfloor n/2 \rfloor = n$. To do so, we consider two cases:

Case 1: n is even.

Case 2: n is odd.

This is called a proof by cases (or proof by exhaustion). We split apart into one or more cases and confirm that the result is indeed true in each of them.
(Think of it like an if/else or switch statement.)

Proof: Let *n* be an integer. We will show that $\lfloor n/2 \rfloor + \lfloor n/2 \rfloor = n$. To do so, we consider two cases:

Case 1: n is even.

Proof: Let *n* be an integer. We will show that $\lfloor n/2 \rfloor + \lfloor n/2 \rfloor = n$. To do so, we consider two cases:

Case 1: n is even. This means there is an integer k such that n = 2k.

Proof: Let *n* be an integer. We will show that $\lfloor n/2 \rfloor + \lfloor n/2 \rfloor = n$. To do so, we consider two cases:

Case 1: n is even. This means there is an integer k such that n = 2k. Some algebra then tells us that

$$\left[\frac{n}{2}\right] + \left\lfloor\frac{n}{2}\right\rfloor = \left\lceil\frac{2k}{2}\right\rceil + \left\lfloor\frac{2k}{2}\right\rfloor$$

Proof: Let *n* be an integer. We will show that $\lfloor n/2 \rfloor + \lfloor n/2 \rfloor = n$. To do so, we consider two cases:

Case 1: n is even. This means there is an integer k such that n = 2k. Some algebra then tells us that

$$\left[\frac{n}{2}\right] + \left\lfloor\frac{n}{2}\right\rfloor = \left\lceil\frac{2k}{2}\right\rceil + \left\lfloor\frac{2k}{2}\right\rfloor$$
$$= \lceil k \rceil + \lfloor k \rfloor$$

Proof: Let *n* be an integer. We will show that $\lfloor n/2 \rfloor + \lfloor n/2 \rfloor = n$. To do so, we consider two cases:

Case 1: n is even. This means there is an integer k such that n = 2k. Some algebra then tells us that

$$\left[\frac{n}{2}\right] + \left\lfloor\frac{n}{2}\right\rfloor = \left\lceil\frac{2k}{2}\right\rceil + \left\lfloor\frac{2k}{2}\right\rfloor$$
$$= \lceil k \rceil + \lfloor k \rfloor$$
$$= 2k$$

Proof: Let *n* be an integer. We will show that $\lfloor n/2 \rfloor + \lfloor n/2 \rfloor = n$. To do so, we consider two cases:

Case 1: n is even. This means there is an integer k such that n = 2k. Some algebra then tells us that

$$\begin{bmatrix} \frac{n}{2} \\ + \\ \frac{n}{2} \end{bmatrix} = \begin{bmatrix} \frac{2k}{2} \\ + \\ \frac{2k}{2} \end{bmatrix}$$
$$= \begin{bmatrix} k \\ + \\ k \end{bmatrix}$$
$$= 2k$$
$$= n.$$

Proof: Let *n* be an integer. We will show that $\lfloor n/2 \rfloor + \lfloor n/2 \rfloor = n$. To do so, we consider two cases:

Case 1: n is even. This means there is an integer k such that n = 2k. Some algebra then tells us that

$$\begin{bmatrix} \frac{n}{2} \\ + \\ \frac{n}{2} \end{bmatrix} = \begin{bmatrix} \frac{2k}{2} \\ + \\ \frac{2k}{2} \end{bmatrix}$$
$$= \begin{bmatrix} k \\ + \\ k \end{bmatrix}$$
$$= 2k$$
$$= n.$$

$$\left\lceil \frac{n}{2} \right\rceil + \left\lfloor \frac{n}{2} \right\rfloor = \left\lceil \frac{2 k + 1}{2} \right\rceil + \left\lfloor \frac{2 k + 1}{2} \right\rfloor$$

Proof: Let *n* be an integer. We will show that $\lfloor n/2 \rfloor + \lfloor n/2 \rfloor = n$. To do so, we consider two cases:

Case 1: n is even. This means there is an integer k such that n = 2k. Some algebra then tells us that

$$\begin{bmatrix} \frac{n}{2} \\ + \\ \frac{n}{2} \end{bmatrix} = \begin{bmatrix} \frac{2k}{2} \\ + \\ \frac{2k}{2} \end{bmatrix}$$
$$= \begin{bmatrix} k \\ + \\ k \end{bmatrix}$$
$$= 2k$$
$$= n.$$

$$\begin{bmatrix} \frac{n}{2} \\ \frac{n}{2} \end{bmatrix} + \begin{bmatrix} \frac{n}{2} \\ \frac{n}{2} \end{bmatrix} = \begin{bmatrix} \frac{2k+1}{2} \\ \frac{2k+1}{2} \end{bmatrix} + \begin{bmatrix} \frac{2k+1}{2} \\ \frac{2k+1}{2} \end{bmatrix}$$
$$= \begin{bmatrix} k+\frac{1}{2} \\ \frac{1}{2} \end{bmatrix} + \begin{bmatrix} k+\frac{1}{2} \\ \frac{1}{2} \end{bmatrix}$$

Proof: Let *n* be an integer. We will show that $\lfloor n/2 \rfloor + \lfloor n/2 \rfloor = n$. To do so, we consider two cases:

Case 1: n is even. This means there is an integer k such that n = 2k. Some algebra then tells us that

$$\begin{bmatrix} \frac{n}{2} \\ + \\ \frac{n}{2} \end{bmatrix} = \begin{bmatrix} \frac{2k}{2} \\ + \\ \frac{2k}{2} \end{bmatrix}$$
$$= \begin{bmatrix} k \\ + \\ k \end{bmatrix}$$
$$= 2k$$
$$= n.$$

$$\begin{bmatrix} \frac{n}{2} \\ + \\ \frac{n}{2} \end{bmatrix} = \begin{bmatrix} \frac{2k+1}{2} \\ + \\ \frac{1}{2} \end{bmatrix} + \begin{bmatrix} \frac{2k+1}{2} \\ \frac{2k+1}{2} \end{bmatrix}$$
$$= \begin{bmatrix} k+\frac{1}{2} \\ + \\ k+\frac{1}{2} \end{bmatrix}$$
$$= (k+1)+k$$

Proof: Let *n* be an integer. We will show that $\lfloor n/2 \rfloor + \lfloor n/2 \rfloor = n$. To do so, we consider two cases:

Case 1: n is even. This means there is an integer k such that n = 2k. Some algebra then tells us that

$$\begin{bmatrix} \frac{n}{2} \\ + \\ \frac{n}{2} \end{bmatrix} = \begin{bmatrix} \frac{2k}{2} \\ + \\ \frac{2k}{2} \end{bmatrix}$$
$$= \begin{bmatrix} k \\ + \\ k \end{bmatrix}$$
$$= 2k$$
$$= n.$$

$$\left[\frac{n}{2}\right] + \left\lfloor\frac{n}{2}\right\rfloor = \left[\frac{2k+1}{2}\right] + \left\lfloor\frac{2k+1}{2}\right\rfloor$$
$$= \left\lceil k + \frac{1}{2}\right\rceil + \left\lfloor k + \frac{1}{2}\right\rfloor$$
$$= (k+1) + k$$
$$= 2k+1$$

Proof: Let *n* be an integer. We will show that $\lfloor n/2 \rfloor + \lfloor n/2 \rfloor = n$. To do so, we consider two cases:

Case 1: n is even. This means there is an integer k such that n = 2k. Some algebra then tells us that

$$\begin{bmatrix} \frac{n}{2} \\ + \\ \frac{n}{2} \end{bmatrix} = \begin{bmatrix} \frac{2k}{2} \\ + \\ \frac{2k}{2} \end{bmatrix}$$
$$= \begin{bmatrix} k \\ + \\ k \end{bmatrix}$$
$$= 2k$$
$$= n.$$

$$\left[\frac{n}{2}\right] + \left|\frac{n}{2}\right| = \left[\frac{2k+1}{2}\right] + \left|\frac{2k+1}{2}\right|$$
$$= \left[k + \frac{1}{2}\right] + \left[k + \frac{1}{2}\right]$$
$$= (k+1) + k$$
$$= 2k+1$$
$$= n.$$

Proof: Let *n* be an integer. We will show that $\lfloor n/2 \rfloor + \lfloor n/2 \rfloor = n$. To do so, we consider two cases:

Case 1: n is even. This means there is an integer k such that n = 2k. Some algebra then tells us that

$$\begin{bmatrix} \frac{n}{2} \\ + \\ \frac{n}{2} \end{bmatrix} = \begin{bmatrix} \frac{2k}{2} \\ + \\ \frac{2k}{2} \end{bmatrix}$$
$$= \begin{bmatrix} k \\ + \\ k \end{bmatrix}$$
$$= 2k$$
$$= n.$$

Case 2: *n* is odd. Then there's an integer *k* where n = 2k + 1, and

$$\begin{bmatrix} \frac{n}{2} \\ + \\ \frac{n}{2} \end{bmatrix} = \begin{bmatrix} \frac{2k+1}{2} \\ + \\ \frac{1}{2} \end{bmatrix} + \begin{bmatrix} \frac{2k+1}{2} \\ \frac{2k+1}{2} \end{bmatrix}$$
$$= \begin{bmatrix} k+\frac{1}{2} \\ + \\ \frac{1}{2} \end{bmatrix} + \begin{bmatrix} k+\frac{1}{2} \\ \frac{1}{2} \end{bmatrix}$$
$$= (k+1) + k$$
$$= 2k+1$$
$$= n.$$

In either case, we see that $\lfloor n/2 \rfloor + \lfloor n/2 \rfloor = n$, as required.

Proof: Let *n* be an integer. We will show that $\lfloor n/2 \rfloor + \lfloor n/2 \rfloor = n$. To do so, we consider two cases:

Case 1: n is even. This means there is an integer k such that n = 2k. Some algebra then tells us that

$$\begin{bmatrix} \frac{n}{2} \\ + \\ \frac{n}{2} \end{bmatrix} = \begin{bmatrix} \frac{2k}{2} \\ + \\ \frac{2k}{2} \end{bmatrix}$$
$$= \begin{bmatrix} k \\ + \\ k \end{bmatrix}$$
$$= 2k$$
$$= n.$$

Case 2: *n* is odd. Then there's an integer *k* where n = 2k + 1, and

$$\left|\frac{n}{2}\right| + \left|\frac{n}{2}\right| = \left|\frac{2k+1}{2}\right| + \left|\frac{2k+1}{2}\right|$$
At the end of a split into cases, it's a nice courtesy to explain to the reader what it was that you established in each case.

In either case, we see that $\lfloor n/2 \rfloor + \lfloor n/2 \rfloor = n$, as required.

Theorem: If *n* is an integer, then $\lfloor n/2 \rfloor + \lfloor n/2 \rfloor = n$.

Proof: Let *n* be an integer. We will show that $\lfloor n/2 \rfloor + \lfloor n/2 \rfloor = n$. To do so, we consider two cases:

Case 1: n is even. This means there is an integer k such that n = 2k. Some algebra then tells us that

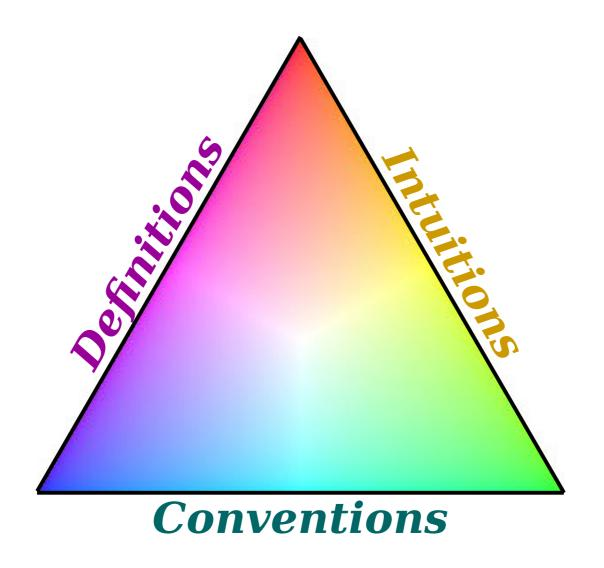
$$\begin{bmatrix} \frac{n}{2} \\ + \\ \frac{n}{2} \end{bmatrix} = \begin{bmatrix} \frac{2k}{2} \\ + \\ \frac{2k}{2} \end{bmatrix}$$
$$= \begin{bmatrix} k \\ + \\ k \end{bmatrix}$$
$$= 2k$$
$$= n.$$

Case 2: *n* is odd. Then there's an integer *k* where n = 2k + 1, and

$$\begin{bmatrix} \frac{n}{2} \\ + \\ \frac{n}{2} \end{bmatrix} = \begin{bmatrix} \frac{2k+1}{2} \\ + \\ \frac{1}{2} \end{bmatrix} + \begin{bmatrix} \frac{2k+1}{2} \\ \frac{2k+1}{2} \end{bmatrix}$$
$$= \begin{bmatrix} k+\frac{1}{2} \\ + \\ \frac{1}{2} \end{bmatrix} + \begin{bmatrix} k+\frac{1}{2} \\ \frac{1}{2} \end{bmatrix}$$
$$= (k+1) + k$$
$$= 2k+1$$
$$= n.$$

In either case, we see that $\lfloor n/2 \rfloor + \lfloor n/2 \rfloor = n$, as required.

To Recap



Writing a good proof requires a blend of definitions, intuitions, and conventions.

An integer *n* is *even* if there is an integer *k* where n = 2k.

An integer *n* is **odd** if there is an integer *k* where n = 2k+1.

Definitions tell us what we need to do in a proof. Many proofs directly reference these definitions.

Let's Try Some Examples!

Building intuition for results requires creativity, trial, and error.

- Prove universal statements by making arbitrary choices.
- Prove existential statements by making concrete choices.
- Prove "If *P*, then *Q*" by assuming *P* and proving *Q*.

- Write in complete sentences.
- Number subformulas when referring to them.
- Summarize what was shown in proofs by cases.
- Articulate your start and end points.

Mathematical proofs have established conventions that increase rigor and readability.

Your Action Items

- Read "Guide to ∈ and ⊆," "Guide to Proofs," and "Guide to Partners."
 - There's a lot of goodies in there.
- Finish and submit Problem Set 0.
 - Don't put this off until the last minute!
- (Optionally) Fill out the Problem Set Matchmaker form.
 - Want us to connect you with someone else? This is a great way to get started.

Next Time

- Indirect Proofs
 - How do you prove something without actually proving it?
- Mathematical Implications
 - What exactly does "if *P*, then *Q*" mean?
- **Proof by Contrapositive**
 - A helpful technique for proving implications.
- **Proof by Contradiction**
 - Proving something is true by showing it can't be false.


Appendix: **Proofs as Dialogs**

Let *n* be an arbitrary odd integer.

Since *n* is an odd integer, there is an integer k such that n = 2k + 1.

Let *n* be an arbitrary odd integer.

Since *n* is an odd integer, there is an integer k such that n = 2k + 1.




Let *n* be an arbitrary odd integer.


Since *n* is an odd integer, there is an integer k such that n = 2k + 1.



Let n be an arbitrary odd integer.

Since *n* is an odd integer, there is an integer k such that n = 2k + 1.






Let *n* be an arbitrary odd integer.

Since *n* is an odd integer, there is an integer k such that n = 2k + 1.


Now, let z = k - 34.

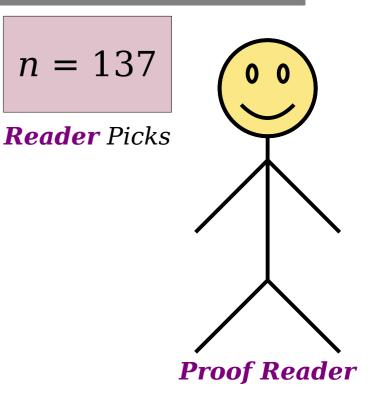
n



Let *n* be an arbitrary odd integer.

Since *n* is an odd integer, there is an integer k such that n = 2k + 1.




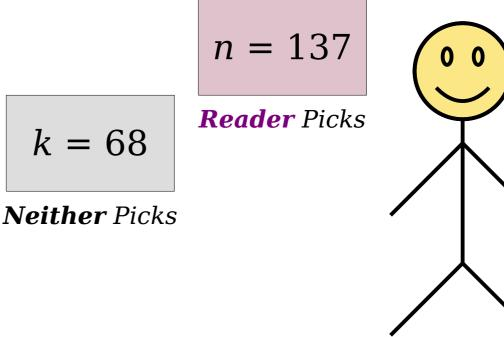




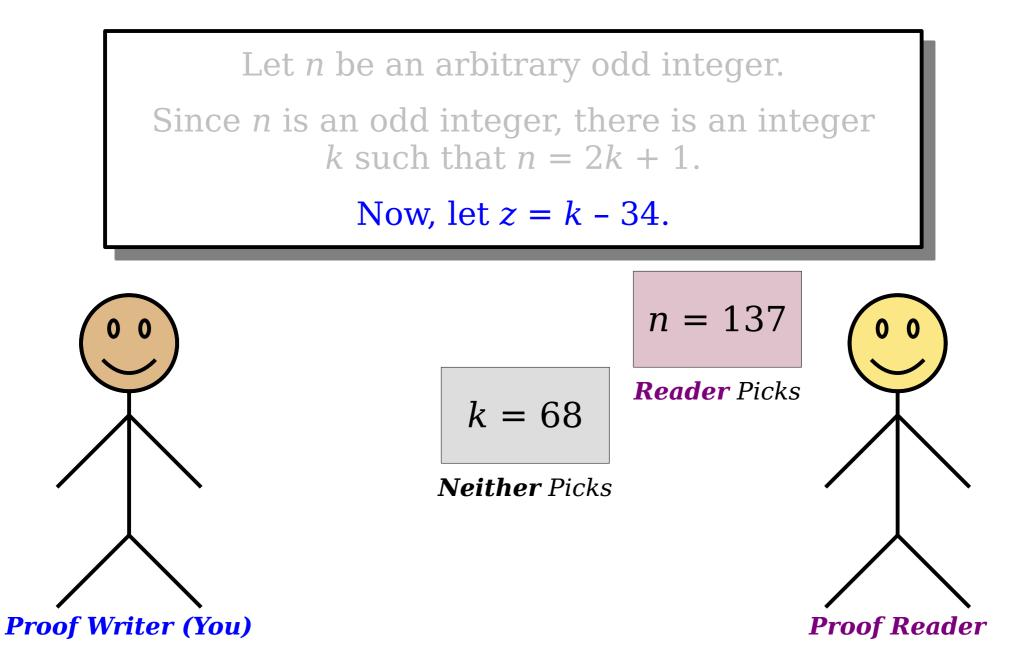
Since *n* is an odd integer, there is an integer k such that n = 2k + 1.

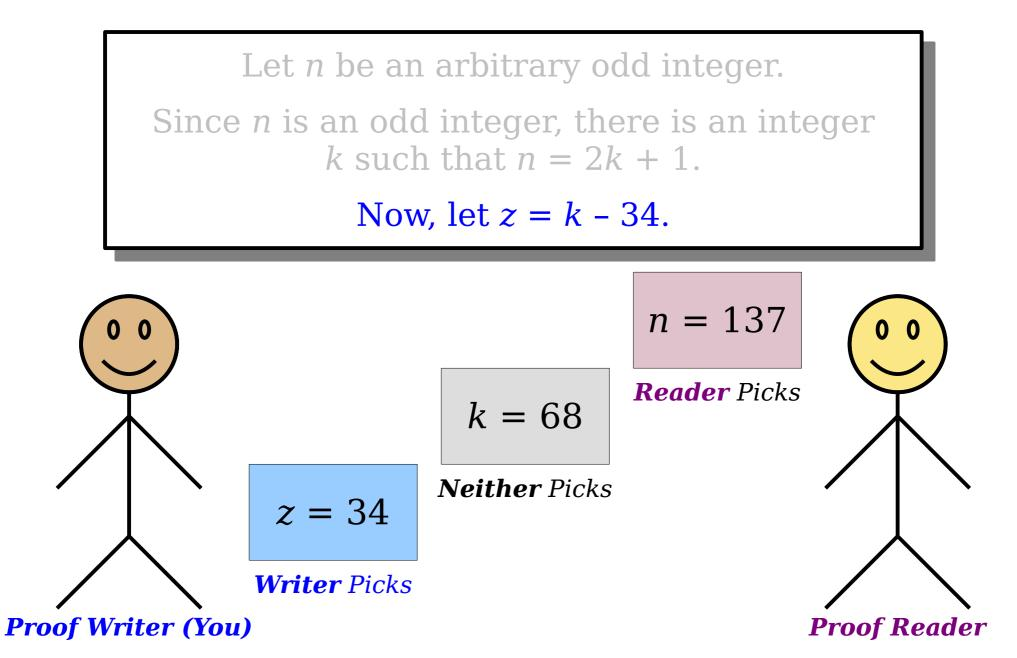
Now, let z = k - 34.



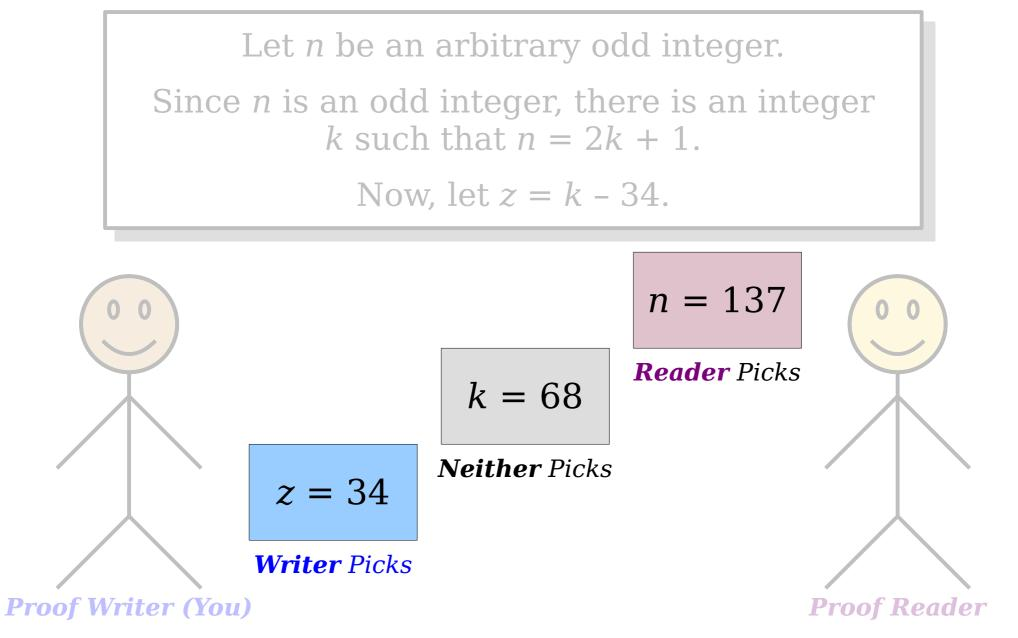


Proof Reader





Let *n* be an arbitrary odd integer. Since *n* is an odd integer, there is an integer k such that n = 2k + 1. Now, let z = k - 34. n = 137**Reader** Picks k = 68**Neither** Picks z = 34Writer Picks **Proof Writer (You) Proof Reader**

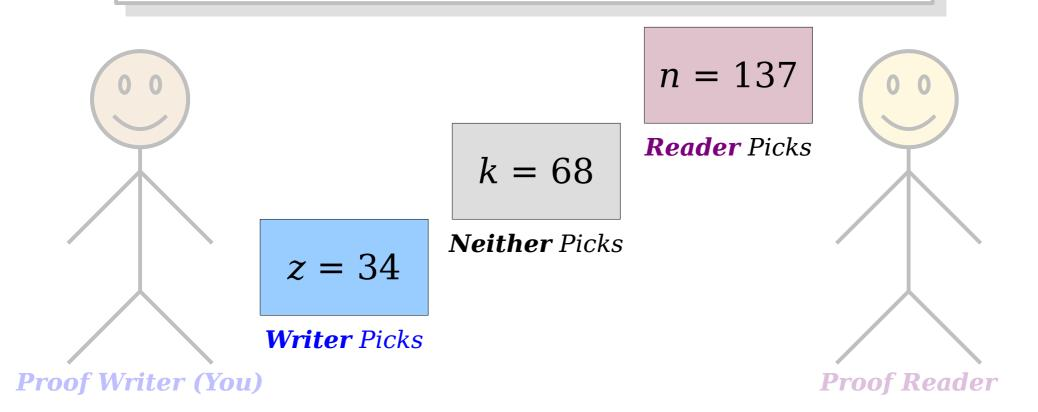


Each of these variables has a distinct, assigned value. Each variable was either picked by the reader, picked by the writer, or

has a value that can be determined from other variables.

Now, let z = k - 34.

Since



Who Owns What?

- The *reader* chooses and owns a value if you use wording like this:
 - Pick a natural number *n*.
 - Consider some $n \in \mathbb{N}$.
 - Fix a natural number *n*.
 - Let *n* be a natural number.
- The *writer* (you) chooses and owns a value if you use wording like this:
 - Let r = n + 1.
 - Pick s = n.
- *Neither* of you chooses a value if you use wording like this:
 - Since *n* is even, we know there is some $k \in \mathbb{Z}$ where n = 2k.
 - Because *n* is odd, there must be some integer *k* where n = 2k + 1.


Let *x* be an arbitrary even integer.


Then for any even *x*, we know that x+1 is odd.



Let *x* be an arbitrary even integer.


Then for any even *x*, we know that *x*+1 is odd.






Let *x* be an arbitrary even integer.

Then for any even *x*, we know that *x*+1 is odd.




$$x = 242$$




Let *x* be an arbitrary even integer.

Then for any even x, we know that x+1 is odd.




$$x = 242$$




Let *x* be an arbitrary even integer.

Then for any even x, we know that x+1 is odd.




$$x = 242$$




Let *x* be an arbitrary even integer.

Then for any even x, we know that x+1 is odd.

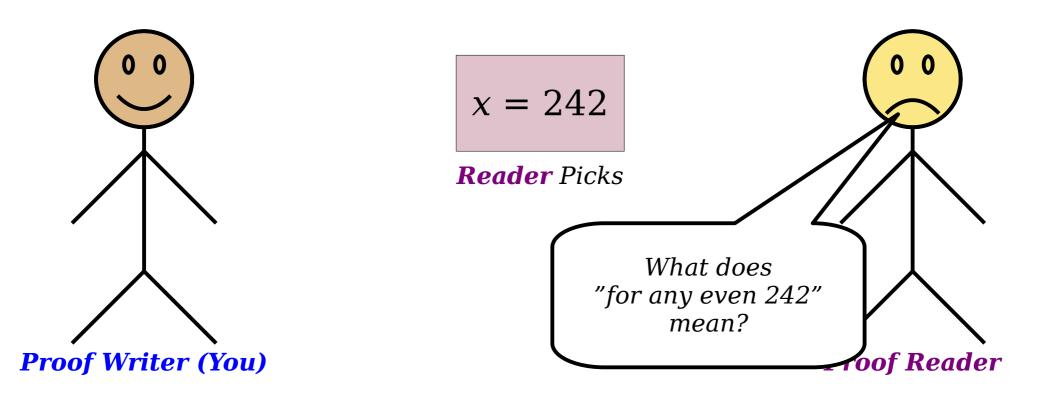


$$x = 242$$



Let *x* be an arbitrary even integer.

Then for any even x, we know that x+1 is odd.




Let *x* be an arbitrary even integer.


Since *x* is even, we know that x+1 is odd.



Let *x* be an arbitrary even integer.


Since x is even, we know that x+1 is odd.






Let *x* be an arbitrary even integer.

Since x is even, we know that x+1 is odd.




$$x = 242$$




Let *x* be an arbitrary even integer.

Since *x* is even, we know that x+1 is odd.



$$x = 242$$



Every variable needs a value.

Avoid talking about "all x" or "every x" when manipulating something concrete.


To prove something is true for any choice of a value for x, let the reader pick x.


Once you've said something like

Let x be an integer. Consider an arbitrary $x \in \mathbb{Z}$. Pick any x.

Do not say things like the following:

This means that *for any* $x \in \mathbb{Z}$... So *for all* $x \in \mathbb{Z}$...






Pick two integers *m* and *n* where m+n is odd.


Let n = 1, which means that m+1 is odd.

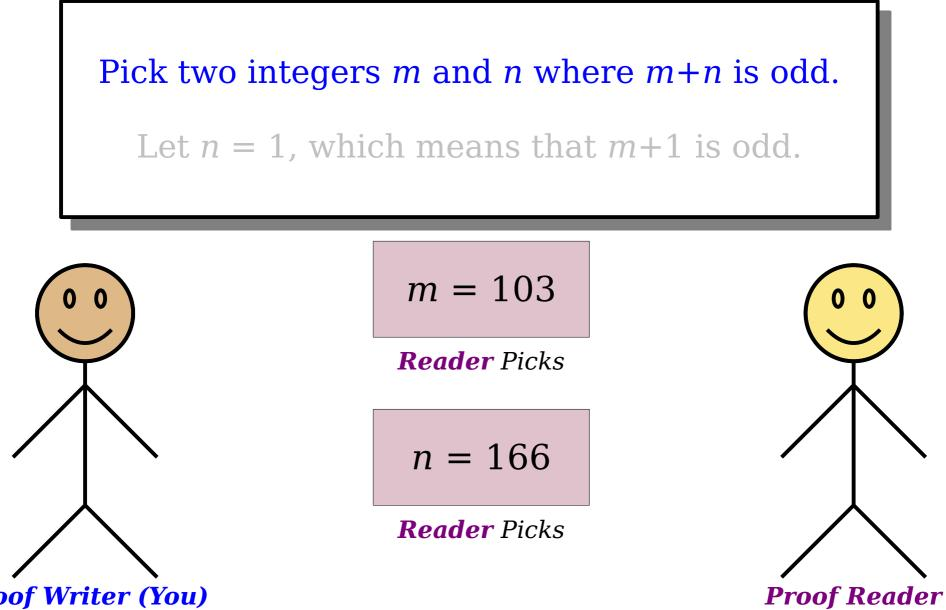




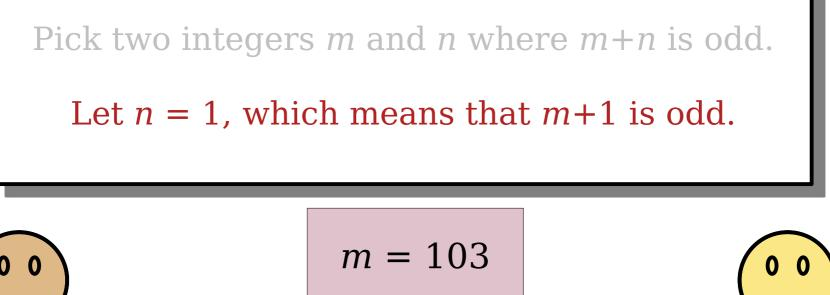
Let n = 1, which means that m+1 is odd.








Proof Writer (You)



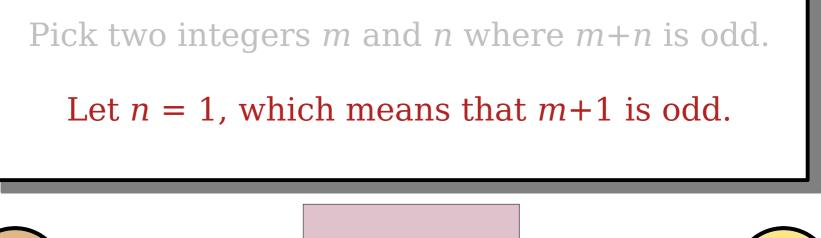
Reader Picks


$$n = 166$$

Reader Picks



Proof Writer (You)






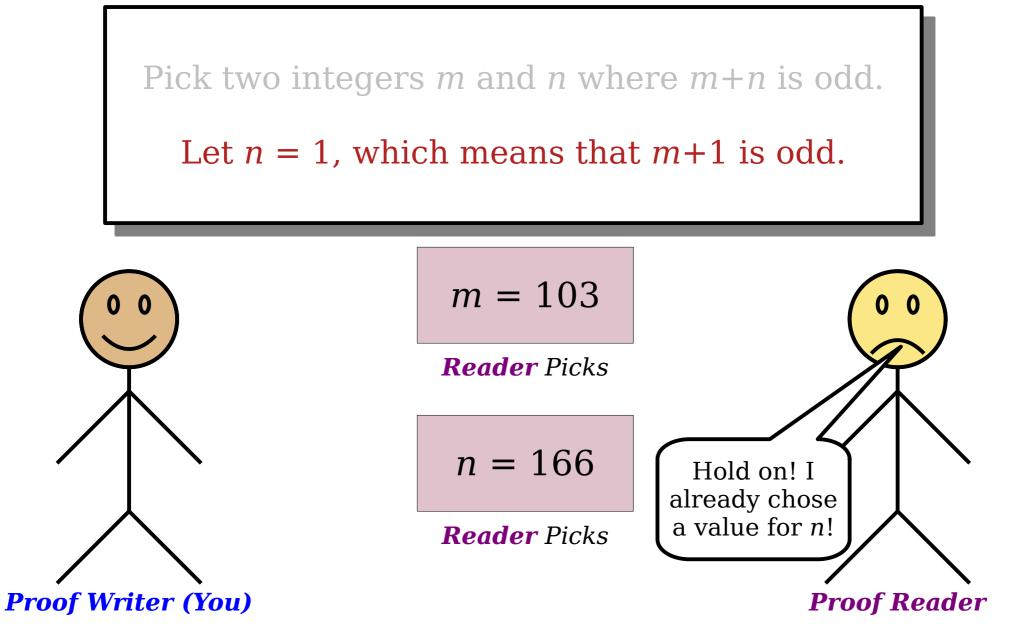
$$m = 103$$

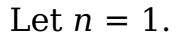
Reader Picks

$$n = 166$$


Reader Picks

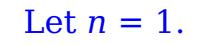








Pick any integer m where m+1 is odd.

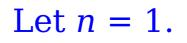





Pick any integer m where m+1 is odd.






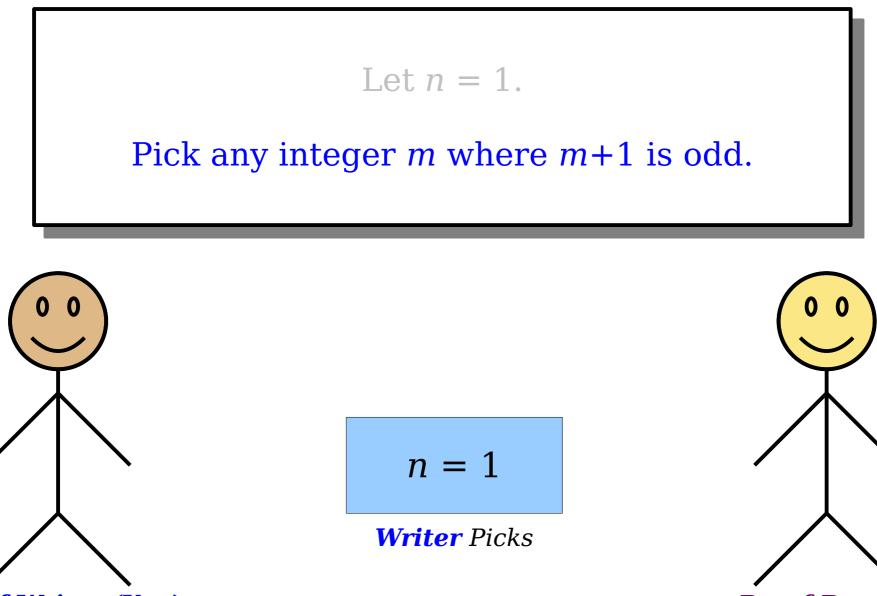


Pick any integer m where m+1 is odd.



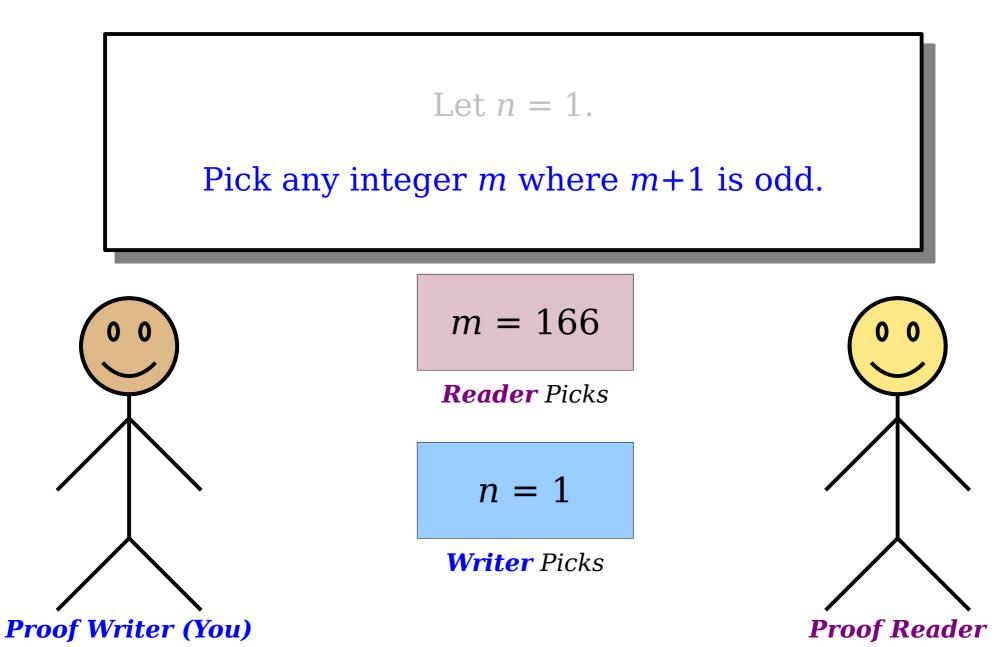
Writer Picks

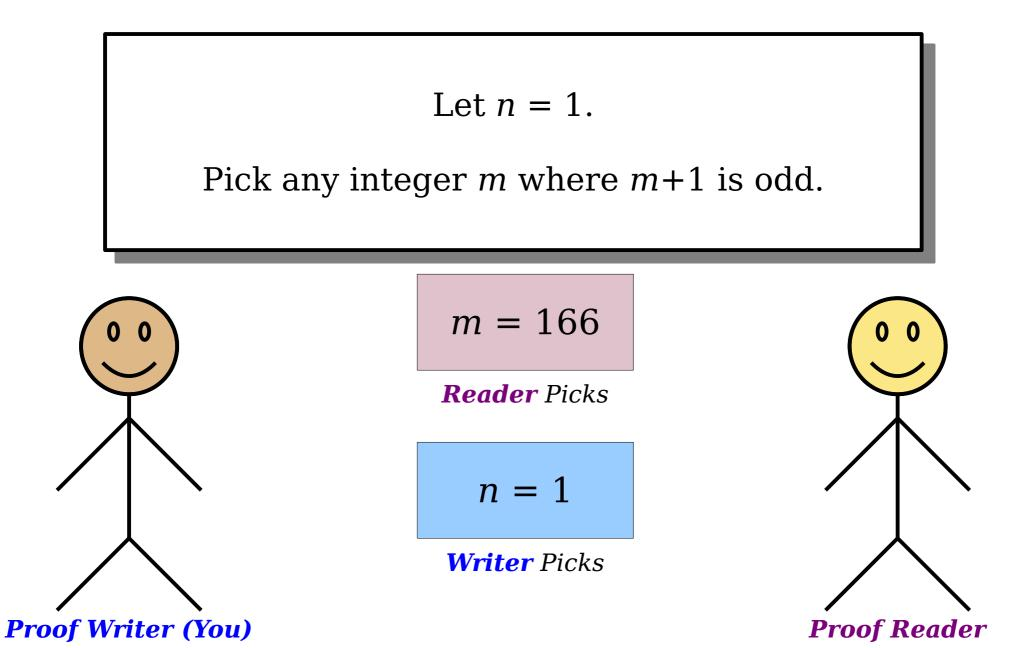


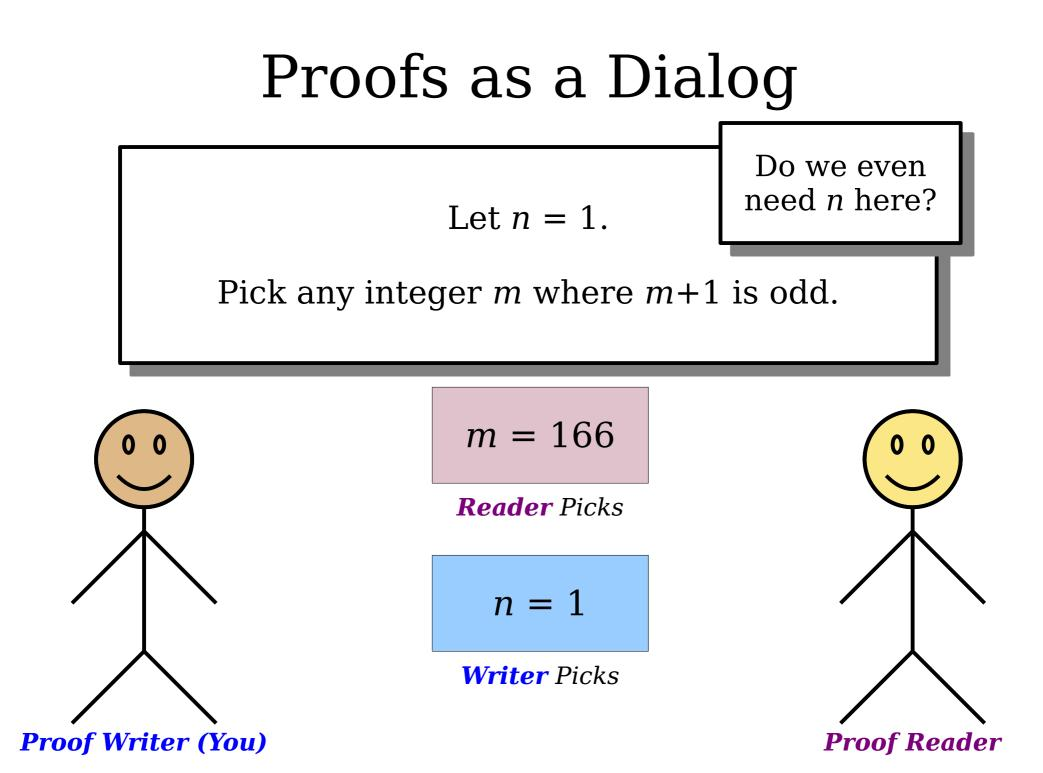


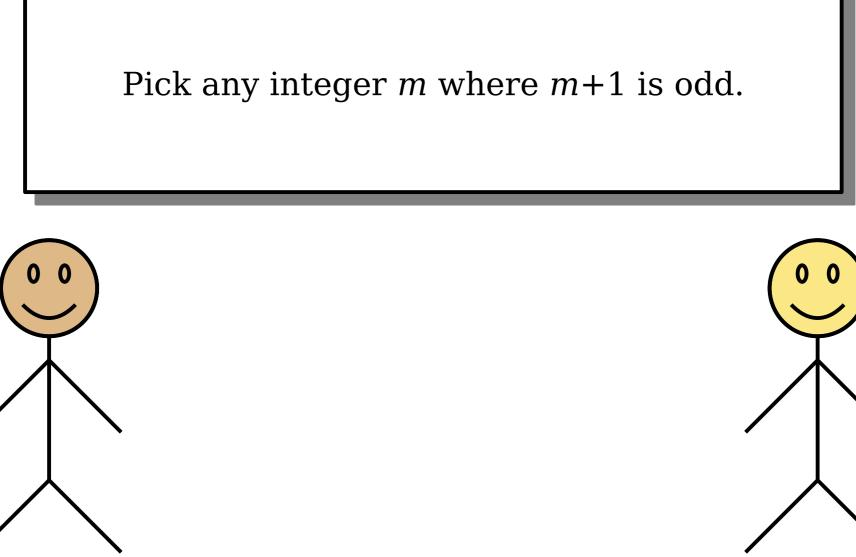
Proof Writer (You)

Proof Reader



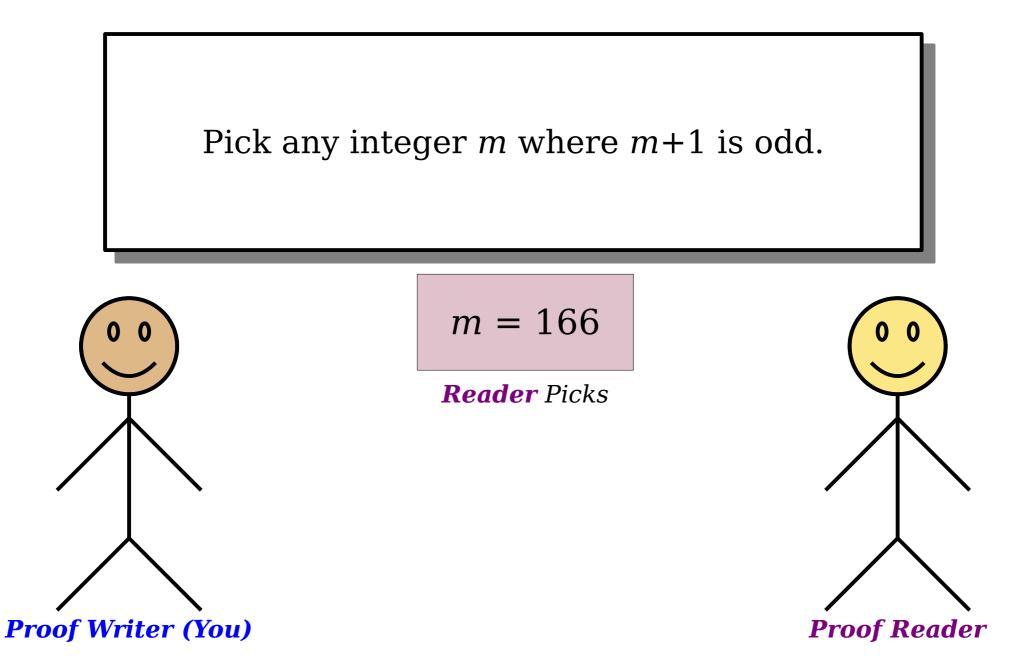






Proof Writer (You)

Proof Reader



Be mindful of who owns what variable.

Don't change something you don't own.

You don't always need to name things, especially if they already have a name.